13500 SOUTH TULSA DRIVE

ST. ANTHONY SOUTH HEALTHPLEX



OFFERING SUMMARY

Available SF: 2,091 - 7,002 SF

Lease Rate: Negotiable

Lease Type: Full Service

Building Size: 52,000 SF

Building Class: A

Year Built: 2012

PROPERTY OVERVIEW

The St. Anthony South Healthplex is conveniently located at the intersection of I-44 and SW 134th. The exterior of the building is accented with natural stacked stone, and floor to ceiling windows, providing an abundance of natural light throughout the interior of the building. A state of the art pneumatic tube system was thoughtfully positioned throughout the building providing all physicians with controlled access to the full range of laboratory services located on the first floor.

PROPERTY HIGHLIGHTS

- Constructed in 2012
- Abundant surface parking
- Conference room facility
- On-Site security
- Full laboratory services onsite
- Diagnostic imaging onsite

For more information please contact:

TRE DUPUY

tdupuy@priceedwards.com 405.843.7474

CRAIG TUCKER

ctucker@priceedwards.com 405.843.7474





AVAILABLE SPACES



SPACE	LEASE RATE	LEASE TYPE	SIZE (SF)	TERM
302	NEGOTIABLE	Full Service	7,002 SF	Negotiable
307	NEGOTIABLE	Full Service	2,091 SF	Negotiable

For more information please contact:







FLOOR PLANS

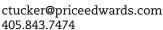


For more information please contact:



tdupuy@priceedwards.com 405.843.7474







ADDITIONAL PHOTOS










For more information please contact:



LOCATION MAPS






For more information please contact:



tdupuy@priceedwards.com 405.843.7474

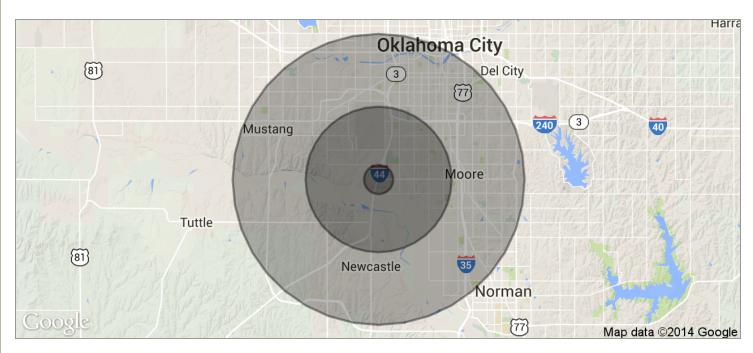








DEMOGRAPHICS MAP



POPULATION	1 MILE	5 MILES	10 MILES
TOTAL POPULATION	803	70,573	322,209
MEDIAN AGE	39.0	36.5	33.6
MEDIAN AGE (MALE)	39.2	35.2	32.9
MEDIAN AGE (FEMALE)	38.9	37.9	34.4
HOUSEHOLDS & INCOME	1 MILE	5 MILES	10 MILES
TOTAL HOUSEHOLDS	277	26,978	118,668
# OF PERSONS PER HH	2.9	2.6	2.7
AVERAGE HH INCOME	\$102,485	\$72,662	\$58,489
AVERAGE HOUSE VALUE	\$291,634	\$157,275	\$139,356
RACE	1 MILE	5 MILES	10 MILES
% WHITE	84.8%	75.9%	70.6%
% BLACK	1.1%	4.5%	4.6%
% ASIAN	2.7%	6.5%	3.0%
% HAWAIIAN	0.0%	0.1%	0.1%
% INDIAN	2.9%	3.5%	4.2%
% OTHER	1.5%	3.8%	9.7%
ETHNICITY	1 MILE	5 MILES	10 MILES
% HISPANIC	8.5%	9.0%	23.5%

^{*} Demographic data derived from 2010 US Census

For more information please contact:

TRE DUPUY

tdupuy@priceedwards.com 405.843.7474

CRAIG TUCKER

